

## FIS GAS SENSOR SP-31-00

# for SOLVENTS DETECTION (ALCOHOL, SOLVENTS)

The SP-31 is a tin di-oxide semiconductor gas sensor which has a high sensitivity to solvents such as alcohol, toluene.

#### Structure

Gas sensitive semiconductor material is formed on the alumina substrate on which the gold electrodes are printed. A thick film heater of ruthenium oxide is printed on the reverse of the substrate and placed in the plastic housing (Fig 1).

#### **Operating conditions**

The circuit for the sensor is composed of two parts as shown in Fig 2. One part is for supplying heater voltage (VH) and the other is for the output signal (VC), which is current or voltage reflecting sensor resistance (RS) change. The change of the sensor resistance is generally obtained as the change of the output voltage across the fixed or variable resistor (RL) in series with the sensor resistance. In order to obtain the best performance and specified characteristics, the values of the heater voltage, circuit voltage and load resistance (RL) must be within the range of values given in the standard operating conditions shown in the Specification table on the next page.

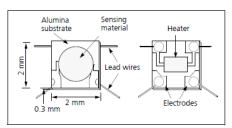


Fig 1a. Sensing element

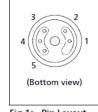


Fig 1c. Pin Layout

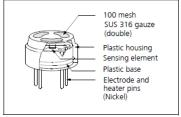


Fig 1b. Configuration

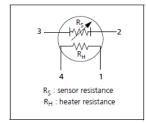


Fig 1d. Equivalent circuit

#### Sensitivity characteristics

Fig 3 shows the sensitivity characteristics curves of the SP-31 (typical data). Sensitivity characteristics of our gas sensors are expressed by the relationship between the sensor resistance and gas concentration. The sensor resistance decreases with an increase of gas concentration based on a logarithmic function

The sensitivity characteristics of the SP-31 are specified by the following parameters.

- Sensor resistance level: at ethanol 300 ppm
- Sensor resistance change ratio: between ethanol 50 ppm and 300 ppm

See the specification table on the next page for further details.

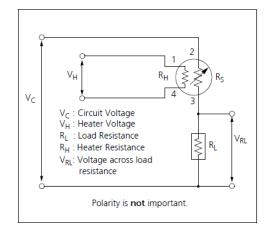


Fig 2. Standard circuit

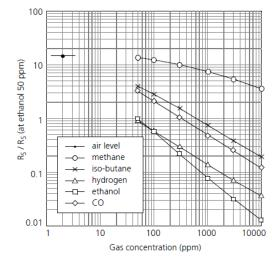


Fig3. Sensitivity characteristics



## Specifications: SP-31-00

A. Standard Operating conditions

Symbol	Parameter	Specification	Conditions etc.
VH	Heater voltage	5.0 V ± 4%	AC or DC
VC	Circuit voltage	5.0 V ± 4%	AC or DC
RL	Load resistance	Variable	P <sub>S</sub> < 15 mW
RH	Heater resistance	$56\Omega \pm 2\Omega$	at room temperature
IH	Heater current	63mA (Typical value)	IH = VH / RH
PH	Heater power consumption	315 mW (Typical value)	PH = VH <sup>2</sup> / RH
PS	Power dissipation of sensing element	Less than 15 mW	$P_{S} = \frac{(VC-VRL)^2}{R}$

#### **B. Environmental conditions**

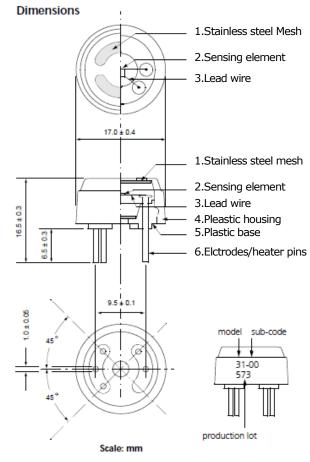
Symbol	Parameter	Specification	Conditions etc.
Tao	Operating temperature	-10 °C to 50 °C	
Tas	Storage temp	-20 ℃ to 60 ℃	
RH	Relative humidity	Less than 95%RH	
(O <sub>2</sub> )	Oxygen concentration	$ \begin{array}{ccc} 21\% \pm 1\% & \text{Absolute minimum} \\ \text{(Standard condition)} & \text{level : more than} \\ 18\%. \end{array} $	
		The sensitivity characteristics are influenced by the variation in oxygen concentration. Please consult FIS for details.	

C. Sensitivity characteristics

C. Sensitivity characteristics			
Model	SP-31-00		
Symbol	Parameter	Specification	Conditions etc.
Rs	Sensor resistance	$0.5k\Omega$ to $5k\Omega$	at ethanol of 300 ppm
β	Sensitivity slope	0.15 to 0.35	Rs at 300 ppm of ethanol Rs at 50 ppm of ethanol
Standard Test Conditions:		Temp: $20 ^{\circ}\text{C} \pm 2 ^{\circ}\text{C}$ VC:5.0V $\pm 0.1\text{V}$ Humidity:65% $\pm$ 5% VH:0.9V $\pm 0.05\text{V}$ (in clean air) RL:3.9 k $\Omega \pm 5\%$ Pre-heating time: more than 48 hours	

### D. Mechanical characteristics

Items	Conditions		Specifications
Vibration	Frequency: Vertical amplitude: Duration:	100cpm 4mm 1hour	Should satisfy the specifications
Drop	Acceleration: Number of impacts:	100 G 5 times	shown in the sensitivity characteristics after test.



Weight: 1.75g

#### E. Parts and Materials

No.	Parts	Materials
1	Stainless steel mesh	SUS 316 (100 mesh, double)
2	Sensing element	Tin dioxide (SnO2)
3	Lead wire	Gold alloy (Au-Pd-Mo)
4	Plastic housing	Nylon 46 (UL94HB)
5	Plastic base	Nylon 66 (UL94HB)
6	Heater/electrode pins	Nickel

Please contact Dec. 2021 Revised

Nissha FIS, Inc. 2-4-28, Tagawa Yodogawa, Osaka 532-0027 Japan

Tel: +81 6-7176-3911 Fax: +81 6-7176-3912 http://www.fisinc.co.jp

In the interest of continued product improvement, we reserve the right to change design features without prior notice.

@nissha