

FIS GAS SENSOR SP-42A-00

for REFRIGERANT DETECTION (R134a,R-410a,R-407c)

The SP-42A is a tin dioxide semiconductor gas sensor which has a high sensitivity to HFCs (e.g. Freon: R-134a) with improved cross sensitivity to other gases. This model is suitable for R-134a, R-410a, R-407c and other new Freon family which contain R-134a.

Structure

Gas sensitive semiconductor material is formed on the alumina substrate on which the gold electrodes are printed. A thick film heater of ruthenium oxide is printed on the reverse of the substrate and placed in the plastic housing (Fig 1).

Operating conditions

Fig 2 shows the standard operating circuit for this model. The change of the sensor resistance (RS) is obtained as the change of the output voltage across the fixed or variable resistor (RL). In order to obtain the best performance and specified characteristics, the values of the heater voltage (VH) circuit voltage (VC) and load resistance (RL) must be within the range of values given in the standard operating conditions shown in the Specification table on the next page.

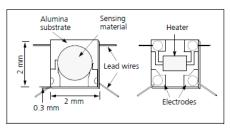


Fig 1a. Sensing element

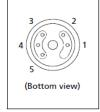


Fig 1c. Pin Layout

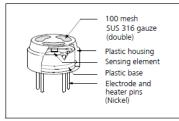


Fig 1b. Configuration

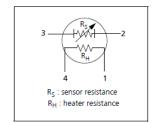


Fig 1d. Equivalent circuit

Sensitivity characteristics

Fig 3 shows the sensitivity characteristics curves of the SP-42A (typical data). Sensitivity characteristics of our gas sensors are expressed by the relationship between the sensor resistance and gas concentration. The sensor resistance decreases with an increase of gas concentration based on a logarithmic function.

The sensitivity characteristics of the SP-42A is specified by the following parameters.

- Sensor resistance level: at R-134a 100 ppm
- Sensor resistance changeratio: between R-134a 100 ppm and 300 ppm

See the specification table on the next page for further details.

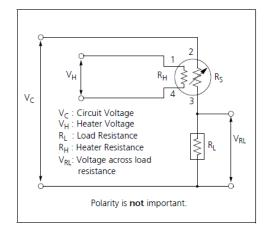


Fig 2. Standard circuit

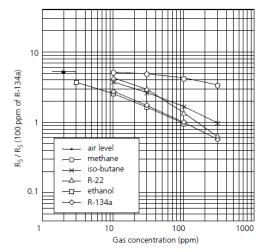


Fig3. Sensitivity characteristics

SPECIFICATIONS



Specifications: SP-42A-00

A. Standard Operating conditions

Symbol	Parameter	Specification	Conditions etc.
VH	Heater voltage	5.0 V ± 4%	AC or DC
VC	Circuit voltage	5.0 V ± 4%	AC or DC
RL	Load resistance	Variable	P _S < 15 mW
RH	Heater resistance	$40\Omega \pm 2\Omega$	at room temperature
IH	Heater current	80 mA (Typical value)	IH = VH / RH
PH	Heater power consumption	400 mW (Typical value)	PH = VH ² / RH
PS	Power dissipation of sensing element	Less than 15 mW	$P_{S}= \frac{(VC-VRL)^2}{R}$

B. Environmental conditions

	B. Elivironinicital conditions			
	Symbol	Parameter	Specification	Conditions etc.
	Tao	Operating temperature	-10 °C to 50 °C	
	Tas	Storage temp	-20 °C to 60 °C	
	RH	Relative humidity	Less than 95%RH	
	Oxygen	21% ± 1% (Standard condition)	Absolute minimum level : more than 18%.	
(O ₂)	(O ₂)	concentration	The sensitivity characteristics are influenced by the variation in oxygen concentration. Please consult us for details.	

C. Sensitivity characteristics

C. Sensitivity characteristics			
Model	SP-42A-00		
Symbol	Parameter	Specification	Conditions etc.
Rs	Sensor resistance	4 k to 40kΩ	at 100 ppm of R-134a
β	Sensitivity slope	0.50 to 0.65	$\frac{R_S}{R_S}$ at 300ppm of R-134a R_S at 100ppm of R-134a
R/Rair	Resistance change in gas/air	≤ 0.40	$\frac{R_S}{R_S}$ at 100 ppm of 134a R_S in air
Standard Test Conditions:		Temp: $20 \text{ °C} \pm 2 \text{ °C}$ VC: $5.0\pm1\%$ Humidity: $65\% \pm 5\%$ VH: $5.0\pm1\%$ (in clean air) RH: $10 \text{ k}\Omega\pm5\%$ Pre-heating time: more than 48 hours	

D. Mechanical characteristics

Items	Conditions		Specifications
Vibration	Frequency: Vertical amplitude: Duration:	100cpm 4mm 1hour	Should satisfy the specifications shown in the sensitivity
Drop	Acceleration: Number of impacts:	100 G 5 times	characteristics after test.

1.Stainless steel Mesh 2.Sensing element 3.Lead wire 2.Sensing element 3.Lead wire 4.Pleastic housing 5.Plastic base 6.Elctrodes/heater pins

Weight: 1.75g

E. Parts and Materials

No.	Parts	Materials
1	Stainless steel mesh	SUS 316 (100 mesh, double)
2	Sensing element	Tin dioxide (SnO2)
3	Lead wire	Gold alloy (Au-Pd-Mo)
4	Plastic housing	Nylon 46 (UL94HB)
5	Plastic base	Nylon 66 (UL94HB)
6	Heater/electrode pins	Nickel

Please contact Dec. 2021 Revised

Nissha FIS, Inc. 2-4-28, Tagawa Yodogawa, Osaka 532-0027 Japan

Tel: +81 6-7176-3911 Fax: +81 6-7176-3912 http://www.fisinc.co.jp

In the interest of continued product improvement, we reserve the right to change design features without prior notice.

@nissha